Design iGuzzini

iGuzzini

Last information update: March 2025

Product configuration: N441.15+X586.15

N441.15: Pole-mounted system - ST1.5U optic - Warm White - integrated DALI - Ø 42-76mm - 21W 2610lm - 2200K - Grey X586.15: Adapter required for installation on pole - To be ordered together with optic assembly - from Ø42 to Ø60mm - Grey



416

Product code

N441.15: Pole-mounted system - ST1.5U optic - Warm White - integrated DALI - Ø 42-76mm - 21W 2610lm - 2200K - Grey

Technical description

Outdoor luminaire with direct light street optic. The optical assembly and the pole attachment system are made of EN1706AC 46100LF aluminium alloy and subjected to a multi-step, pre-treatment process, in which the main phases are: degreasing, fluorozirconation (a protective surface film) and sealing (with a nano-structured silane layer). The painting stage consists of a primer and a textured acrylic paint, cured at 150 °C, with a high level of weather and UV ray resistance. Option of adjusting the inclination in relation to the road surface by +20°/0° (in 5° steps) for a pole-top installation and +5°/-20° (in 5° steps) for a lateral installation. 5 mm thick extra-clear sodium-calcium closure glass fastened to the product with 4 captive screws. The high IP rating is guaranteed by the silicone gasket placed between the two elements. Complete with circuit featuring monochrome LEDs and polymer optic lenses. Product pre-wired with outlet cable. The IP68 connector can be purchased separately as an accessory. The wiring and optical compartment can be opened with everyday tools (no retention cables) or tool-free devices. The luminous flux emitted in the upper hemisphere of the system in the horizontal position is null (in conformity with the strictest standards for the prevention of light pollution). All external screws are made of stainless steel.



The spotlight can be installed with a pole-top or lateral mounting.



Grey (15)

Weight (Kg)

3.32

Mounting

wall arm|pole-top

Wiring

Connection to be made with an IP68 connector, which can be purchased separately.

Complies with EN60598-1 and pertinent regulations



IK09



















Accessory code

X586.15: Adapter required for installation on pole - To be ordered together with optic assembly - from Ø42 to Ø60mm - Grey

Technical description

Liquid painted die-cast accessory required for both pole-mounted $(+20^{\circ}/0^{\circ})$ and lateral $(+5/20^{\circ})$ installation. The screws used are made of stainless steel.

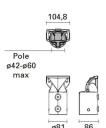


Grey (15)

Weight (Kg) 0.68

Complies with EN60598-1 and pertinent regulations

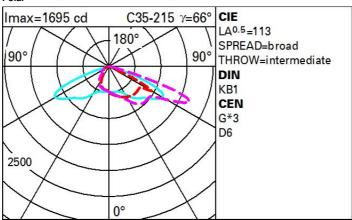




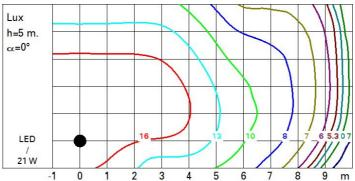
(exterior)

Technical data			
	2212	V 11 - 5 / 3	
Im system:	2610	Voltage [Vin]:	230
W system:	21	Lamp code:	LED
Im source:	-	Number of lamps for optical	1
W source:	-	assembly:	
Luminous efficiency (Im/W,	124.3	ZVEI Code:	LED
real value):		Number of optical	1
Im in emergency mode:	-	assemblies:	
Total light flux at or above		from -40°C to 50°C.	
an angle of 90° [Lm]:		ambiente:	
Light Output Ratio (L.O.R.) [%]:	100	Power factor:	See installation instructions
		Inrush current:	24.88 A / - μs
CRI (minimum):	70	Maximum number of	
Colour temperature [K]:	2200	luminaires of this type per miniature circuit breaker:	B10A: 12 luminaires B16A: 20 luminaires C10A: 20 luminaires
MacAdam Step:	3		
Life Time LED 1:	100,000h - L90 - B10 (Ta 25°C)		
Life Time LED 2:	100,000h - L90 - B10 (Ta 40°C)		C16A: 34 luminaires
	100,000 200 210 (14 10 0)	Minimum dimming %:	5
		Overvoltage protection:	10kV Common mode & 6kV Differential mode
		Control:	Midnight preset/DALI NFC

Polar



Isolux



Utilisation factors

